

Thank you for purchasing a ZTechnik product. Please read these instructions carefully and thoroughly before beginning work. Dealers if installing this windshield for a customer please give them this manual. It contains information needed to properly maintain and use this product.



Attention:

Special notes and cautionary measures which can prevent damage to the accessory or motorcycle.



Note:

Tips for facilitation of operation, control and adjustment, as well as maintenance work.

TOOL REQUIRED:

6mm Hex Key

2, 17mm Combination or Open End Wrenches

CONTENTS OF KIT


Item	Description	Qty.		
Z5300 Kit Contains:				
37-375450-000	Extender Bracket	2		
51-515820-000	Screw, M10	2		
49-491010-000	Washer Split	2		
Z5301 Kit Contains:				
37-375450-000	Extender Bracket, Left	1		
37-375451-000	Extender Bracket with Hole, Right	1		
51-515820-000	Screw, M10	2		
49-491010-000	Washer Split	2		


CONTENTS OF KIT


Item	Description	Qty.		
Z5302 Kit Contains:				
37-375452-000	Extender Bracket	2		
51-515716-000	Screw, M8	2		
49-491300-000	Washer Split	2		


Z5303 Kit Contains:

37-375453-000	Extender Bracket, Fog Light Switch Cleara Left	ance, 1
37-375450-000	Extender Bracket, Right	1
51-515820-000	Screw, M10	2
49-491010-000	Washer Split	2









ZTechnik PO Box 158 Maywood, IL 60153-0158 USA

708-343-0400 / Fax: 708-343-0625 / www.Z Technik.com / e mail: info@Z Technik.com

©2009 National Cycle, Inc.

Page 1 of 2

10-117822-000 05/09 Rev B 01/10



Figure 1



Figure 2

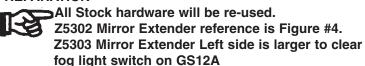


Figure 3



Figure 4

PREPARATION



1. Remove the stock mirrors.

INSTALLATION

- 1. Use the Screw and Split Washer to install the Left Extender Bracket. Tighten Firmly (6mm Hex Key) Figure 1 or Figure 4 when installing Z5302
- 2. Install the stock mirror mount hardware to the hole in the Extender Bracket and tighten firmly. (17mm Wrench) Figure 2
- 3. Install mirror. (17mm and 11/16" Wrench) Figure 3
- 4. Repeat procedure on Right side of motorcycle.

Thank you purchaseing a ZTechnik product.

Visit www.Ztechnik.com or www.nationalcycle.com for other fine products for your BMW motorcycle.